Indicates a change in project cost
Indicates removed from TIP (cost not reflected in total)
Indicates a project moved in from another TIP element
Indicates a project moved out to another TIP element (cost not reflected in total)
Indicates a new addition to the TIP (action taken as denoted)
Indicates a new funding category

Regional Highway Program

FEDERAL-AID TARGET PROJECTS

Congestion Mitigation and Air Q	uality I	mprovement Program	Federal Funds	State Funds	Total Funds
Concord & Lincoln	602984	Route 2 (Crosby's Corner)	\$8,000,000	\$2,000,000	\$10,000,000
Milford		Route 16 Intersection Improvements	\$2,800,000	\$700,000	\$3,500,000
Somerville	604331	Somerville Community Path, Phase 1	\$2,790,089	\$697,522	\$3,487,611
			Federal Funds	State/Local Funds	Total Funds
Boston Region	456661	Clean Air and Mobility Program	\$1,600,000	\$400,000	\$2,000,000
	C	ongestion Mitigation and Air Quality Improvement Program Total	\$15,190,089	\$3,797,522	\$18,987,611
			Minimum CM	AQ Regional Target	\$0
National Highway System			Federal Funds	State Funds	Total Funds
Canton, Randolph & Westwood	087800	Route 128 Improvement Program Contract 3, Year Five of Six	\$4,800,000	\$1,200,000	\$6,000,000
Dedham, Needham & Westwood	603206	Route 128 Improvement Program Contract 4, Year Three of Six	\$9,600,000	\$2,400,000	\$12,000,000
		National Highway System Total	\$14,400,000	\$3,600,000	\$18,000,000
Surface Transportation Program	l		Federal Funds	State Funds	Total Funds
Concord & Lincoln	602984	Route 2 (Crosby's Corner)	\$831,590	\$207,897	\$1,039,487
Danvers/Peabody	87612	Route 128 at Route 35 and Route 62	\$0	\$0	\$0
Hudson	604812	Route 85	\$8,651,584	\$2,162,896	\$10,814,480
Marshfield	604915	5 Route 139	\$4,546,128	\$1,136,532	\$5,682,660
		Surface Transportation Program Total	\$831,590	\$207,897	\$17,536,627

\$2,000,000

\$3,177,736 \$12,485,290

Indicates a change in project co	ost			
Indicates removed from TIP (co				
Indicates a project moved in fro	om another TIP element			
Indicates a project moved out to	o another TIP element (cost not reflected in total)			
Indicates a new addition to the	TIP (action taken as denoted)			
Indicates a new funding catego	ry			
Highway Safety Improve	ement Program (HSIP) Project	Federal Funds	State Funds	Total Funds
Concord & Lincoln	602984 Route 2 (Crosby's Corner)	\$3,867,039	\$429,671	\$4,296,710
	Highway Safety Improvement Program Total	\$3,867,039	\$429,671	\$4,296,710
		Minimum HSII	P Regional Target	\$4,296,710
Surface Transportation I	Program/Enhancement	Federal Funds	State Funds	Total Funds
Ipswich	604945 North Green Improvements (Construction)	\$860,988	\$215,247	\$1,076,235
	Surface Transportation Program/Enhancement Total	\$860,988	\$215,247	\$1,076,235
	Tot	al Regional Target	Programming	\$59,897,183
	*Boston Region MPO		0	\$59,897,183

FEDERAL AID NON-TARGET PROJECTS

High-Priority Projects (TEA-21)			Federal Funds	State/Local Funds	Total Funds
Boston	604871	Huntington Ave/Symphony Area Streetscape Constriction (HPP 447)	\$2,140,232	\$535,058	\$2,675,290
Boston	604871	Huntington Ave/Symphony Area Streetscape Construction (HPP 1811)	\$820,080	\$205,020	\$1,025,100
High-Priority Projects (SAFETE	A-LU)		Federal Funds	State/Local Funds	Total Funds
Boston	605791	Warren St/Blue Hill Ave Construction (HPP 2129)	\$0	\$0	\$0
Boston	605789	Melnea Cass Blvd Construction (HPP 756)	\$0	\$0	\$0
Boston	605789	Melnea Cass Blvd Construction (HPP 4284)	\$0	\$0	\$0
Boston	605790	East Boston Haul Road Design (HPP 2032)	\$2,000,000	\$500,000	\$2,500,000
Franklin	604988	Route 140 Improvements Construction (HPP 4279)	\$0	\$0	\$0
Malden	605173	Pleasant Ave Construction (HPP 589)	\$0	\$0	\$0
Somerville	604331	Somerville Community Path Design and Construction (HPP 2782)	\$809,911	\$202,478	\$1,012,389
Somerville	605219	Improvements to Broadway in Somerville Construction (HPP 431)*	\$1,987,798	\$496,950	\$2,484,748

\$59,897,183 \$0

Project Notes moved in from the 2010 element moved in from the 2010 element

> moved to 2012 moved to 2012 \$1,344,000 moved to 2012 moved to 2012

moved in from the 2010 element

Indicates removed from TIP (cost not	•				
Indicates a project moved in from and Indicates a project moved out to anoth					
Indicates a new addition to the TIP (a					
Indicates a new funding category					
Section 112					
Cambridge	605684	Kendall Square/Broadway Streetscape Construction	\$750,000	\$0	\$750,00
Section 117					
Malden	605173	Pleasant Ave Construction	\$0	\$0	\$
			Federal Funds	State/Local Funds	Total Fund
		High-Priority Projects Total	\$8,508,022	\$1,939,505	\$10,447,52
*Additional money to be provided from outside	de sources				
FEDERAL-AID BRIDGE PRO	JECTS				
Bridge			Federal Funds	State Funds	Total Fund
Hudson	604006	Houghton St over the Assabet River	\$2,033,058	\$508,264	\$2,541,32
Newton	605106	Hammond St over the MBTA	\$739,912	\$184,978	\$924,89
Wayland	602723	Pelham Island Road over the Sudbury River	\$0	\$0	\$
		Bridge Total	\$2,772,970	\$693,242	\$3,466,21
Advance Construction Bridge			Federal Funds	State Funds	Total Fund
Boston	604517	Chelsea Street Bridge	\$8,000,000	\$2,000,000	\$10,000,00
Boston	603370	Route 99 (Alford Street) over Mystic River	\$12,000,000	\$3,000,000	\$15,000,00
Dedham, Needham & Westwood	603206	Route 128 Improvement Program Contract 4	\$3,600,000	\$900,000	\$4,500,00
Lynn & Saugus	26710	Route 107 (Fox Hill) Bridge, Year Five	\$3,200,000	\$800,000	\$4,000,00
		Advance Construction Bridge Total	\$26,800,000	\$6,700,000	\$33,500,00
Accelerated Bridge Program -	Federal A	id GANs Projects**	Federal Funds	State Funds	Total Fund
Boston/Cambridge		Longfellow Bridge (Cambridge Street over the Charles River)			\$290,000,00
Framingham		Winter Street over MBTA			\$6,760,12
	604282	Fore River Bridge (Route 3A over the Fore River)			\$255,000,00
Quincy/Weymouth	004362	Tote River Bridge (Route STT over the Tote River)			+,,,

**GANs conversion to federal aid to begin in 2015

moved to 2012

moved to 2010

Indicates a change in project cost
Indicates removed from TIP (cost not reflected in total)
Indicates a project moved in from another TIP element
Indicates a project moved out to another TIP element (cost not reflected in total)
Indicates a new addition to the TIP (action taken as denoted)
Indicates a new funding category

FEDERAL AID MAJOR INFRASTRUCTURE AND STATEWIDE CATEGORIES

		Federal Funds	State Funds	Total Funds
606167 Interstate 93		\$8,424,000	\$936,000	\$9,360,000
605589 Interstate 95		\$9,720,000	\$1,080,000	\$10,800,000
606166 Interstate 95		\$4,752,000	\$528,000	\$5,280,000
606163 Interstate 95		\$2,415,600	\$268,400	\$2,684,000
605590 Interstate 95		\$6,640,200	\$737,800	\$7,378,000
	Interstate Maintenance Total	\$31,951,800	\$3,550,200	\$35,502,000
ment Preservation		Federal Funds	State Funds	Total Funds
Route 2		\$0	\$0	\$0
ystem Pavement Preservation Tota	1	\$0	\$0	\$0
		Total Higl	way Program	\$694,573,051
PROJECT		Federal Funds	State Funds	Total Funds
		\$70,000,000		\$70,000,000
		\$25,000,000		\$25,000,000
lex		\$25,000,000 \$44,365,000		\$25,000,000 \$44,365,000
ex				
lex		\$44,365,000		\$44,365,000
	605589 Interstate 95 606166 Interstate 95 606163 Interstate 95 605590 Interstate 95 ment Preservation Route 2 system Pavement Preservation Tota	605589Interstate 95606163Interstate 95605590Interstate 95Interstate Maintenance TotalRoute 2System Pavement Preservation Total	606167Interstate 93\$8,424,000605589Interstate 95\$9,720,000606166Interstate 95\$4,752,000606163Interstate 95\$2,415,600605590Interstate 95\$6,640,200Interstate Maintenance Total\$31,951,800Federal FundsRoute 2\$0SoTotal HighPROJECTFederal Funds	606167 Interstate 93 \$8,424,000 \$936,000 605589 Interstate 95 \$9,720,000 \$1,080,000 606166 Interstate 95 \$4,752,000 \$528,000 606163 Interstate 95 \$2,415,600 \$268,400 605590 Interstate 95 \$6,640,200 \$737,800 Interstate Maintenance Total \$31,951,800 \$3,550,200 ment Preservation \$6,640,200 \$737,800 Route 2 \$0 \$0 State Funds Total Highway Program PROJECT \$ederal Funds \$tate Funds State Funds

\$9,516,000 \$9,760,000 \$3,894,240

\$5,837,700

\$4,670,160

Indicates a change in project cost
Indicates removed from TIP (cost not reflected in total)
Indicates a project moved in from another TIP element
Indicates a project moved out to another TIP element (cost not reflected in total)
Indicates a new addition to the TIP (action taken as denoted)
Indicates a new funding category

Commonwealth Funding Commitments

STATE IMPLEMENTATION PLAN Green Line Extension Project***		<i>Federal Funds</i> \$100,000,000	<i>State Funds</i> \$38,300,000	<i>Total Funds</i> \$138,300,000
Fairmount Improvements			\$48,700,000	\$48,700,000
Red Line-Blue Line Connector Design			\$18,000,000	\$18,000,000
1,000 Parking Spaces			\$34,500,000	\$34,500,000
	State Implementation Plan Total			\$239,500,000

***Green Line cash flows assume FTA New Starts funding. Should New Starts funding not be awarded, the Commonwealth will assume financing of the project. Green Line Extension Project is defined as extension to College Avenue with the Union Square Spur.

Regional Transit Program

Section 5307		Federal Funds	MBTA Funds	Total Funds
Systemwide	Locomotive and Coach Procurement	\$40,000,000	\$10,000,000	\$50,000,000
Systemwide	ITS Initiatives	\$4,000,000	\$1,000,000	\$5,000,000
Red Line	Power System Improvements	\$11,000,000	\$2,750,000	\$13,750,000
Systemwide	Station Rehab Program	\$10,000,000	\$2,500,000	\$12,500,000
Green Line	MBTA Accessibility Program (LRAP)	\$7,000,000	\$1,750,000	\$8,750,000
Systemwide	Station Management Program	\$0	\$0	\$0
Bus	CNG Bus Overhaul Program	\$3,000,000	\$750,000	\$3,750,000
Bus	Everett Maintenance Facility	\$4,000,000	\$1,000,000	\$5,000,000
Systemwide	Elevator Replacement/Rehabilitation	\$3,000,000	\$750,000	\$3,750,000
Systemwide	Grant Application Notes (GANs) Program	\$7,000,000	\$1,750,000	\$8,750,000
Systemwide	Preventative Maintenance	\$12,000,000	\$3,000,000	\$15,000,000
Systemwide	Maintenance Facilities - Equipment	\$1,000,000	\$250,000	\$1,250,000
Commuter Rail	Commuter Rail Systems Upgrades	\$3,000,000	\$750,000	\$3,750,000
Systemwide	Specialized Non-Revenue Vehicles	\$4,000,000	\$1,000,000	\$5,000,000

\$25,000,000

\$8,750,000 \$12,500,000 \$18,750,000 \$15,000,000

\$5,000,000

\$18,750,000

\$3,750,000

Indicates removed from TIP (cost not reflected i Indicates a project moved in from another TIP e				
Indicates a project moved out to another TIP ele				
Indicates a new addition to the TIP (action takes	n as denoted)			
Indicates a new funding category				
Systemwide	Station Accessibility Program	\$16,000,000	\$4,000,000	\$20,000,00
Commuter Rail	Commuter Rail Accessibility Program	\$3,000,000	\$750,000	\$3,750,00
Systemwide	Environmental Program	\$2,000,000	\$500,000	\$2,500,00
Ferry System	Ferry System Upgrades	\$0	\$0	\$
	Section 5307 MBTA Match Total	\$130,000,000	\$32,500,000	\$162,500,00
		Federal Funds	State Funds	Total Fund
Cape Ann	Cape Ann Transportation Authority	\$501,362	\$125,341	\$626,70
MetroWest	MetroWest Transportation Authority	\$1,446,082	\$361,521	\$1,807,60
	Section 5307 State Match Total	\$1,947,444	\$486,862	\$2,434,30
Section 5309 Infrastructure Program		Federal Funds	MBTA Funds	Total Fund
Blue Line	Blue Line Modernization	\$7,000,000	\$1,750,000	\$8,750,00
Red Line	Red Line Number 2 Car	\$8,000,000	\$2,000,000	\$10,000,00
Systemwide	Kawasaki Coaches	\$0	\$0	\$
Systemwide	Locomotive and Coach Procurement	\$8,000,000	\$2,000,000	\$10,000,00
Green Line	Positive Train Control	\$2,000,000	\$500,000	\$2,500,00
Subway	Station Platform Program	\$3,000,000	\$750,000	\$3,750,00
Commuter Rail	Coach Rehabilitation and Safety Program (CRASP)	\$5,000,000	\$1,250,000	\$6,250,00
Subway	Vehicle Programs	\$11,000,000	\$2,750,000	\$13,750,00
Red Line	Columbia Junction	\$4,000,000	\$1,000,000	\$5,000,00
Systemwide	Bridge and Tunnel Program	\$8,000,000	\$2,000,000	\$10,000,00
Systemwide	Track Upgrades	\$33,000,000	\$8,250,000	\$41,250,00
Systemwide	Signal System Upgrades	\$5,000,000	\$1,250,000	\$6,250,00
	Section 5309 MBTA Match Total	\$94,000,000	\$23,500,000	\$117,500,00
Federal-Aid Subtotal		\$224,000,000		
Federal-Aid State Matching Funds Sul	ototal		\$486,862	
Federal-Aid MBTA Matching Funds S	ubtotal			\$56,000,00
	Tota	l FFY 2011 Regiona	Transit Funds	\$282,434,30
			2011 TIP Total	\$1,375,872,35

\$6,250,000

Will not be part of the FFYs 2011-14 program

\$11,250,000 \$18,750,000

\$8,750,000 \$1,250,000 \$27,500,000 \$8,750,000 \$7,500,000 \$6,250,000

Indicates a change in project cost
Indicates removed from TIP (cost not reflected in total)
Indicates a project moved in from another TIP element
Indicates a project moved out to another TIP element (cost not reflected in total)
Indicates a new addition to the TIP (action taken as denoted)
Indicates a new funding category

Regional Highway Program

FEDERAL-AID TARGET PROJECTS

Congestion Mitigation and Air Quality Improvement Program			Federal Funds	State/Local Funds	Total Funds
Boston RegionClean Air and Mobility ProgramCongestion Mitigation and Air Quality Improvement Program Total		Clean Air and Mobility Program	\$1,600,000	\$400,000	\$2,000,000
		\$1,600,000	\$400,000	\$2,000,000	
			Minimum CMAQ Regional Target		\$0
National Highway System			Federal Funds	State Funds	Total Funds
Canton, Randolph & Westwood	87800	Route 128 Improvement Program Contract 3, Year Six of Six	\$4,800,000	\$1,200,000	\$6,000,000
Dedham, Needham & Westwood	603206	Route 128 Improvement Program Contract 4, Year Four of Six	\$9,600,000	\$2,400,000	\$12,000,000
Needham & Wellesley	603711	Route 128 Improvement Program Contract 5, Year One of Six	\$9,600,000	\$2,400,000	\$12,000,000
		National Highway System Total	\$24,000,000	\$6,000,000	\$30,000,000
Surface Transportation Progra	m		Federal Funds	State Funds	Total Funds
Arlington	604687	Massachusetts Ave	\$2,838,723	\$709,681	\$3,548,404
Concord & Lincoln	602984	Route 2 (Crosby's Corner)	\$8,400,000	\$2,100,000	\$10,500,000
Weymouth	601630	Route 18	\$3,760,000	\$940,000	\$4,700,000
		Surface Transportation Program Total	\$8,400,000	\$2,100,000	\$18,748,404

Project Notes \$2,650,000

Indicates a change in project c	ost				
Indicates removed from TIP (c					
Indicates a project moved in fr	· · · · · · · · · · · · · · · · · · ·				
	o another TIP element (cost not reflected in tot	tal)			
Indicates a new addition to the	· · · · · · · · · · · · · · · · · · ·				
Indicates a new funding catego					
Highway Safety Improve	ment Program (HSIP) Project		Federal Funds	State Funds	Total Funds
Concord & Lincoln	602984 Route 2 (Crosby's Corner	·)	\$3,867,039	\$429,671	\$4,296,710
	I	Highway Safety Improvement Program Total	\$3,867,039	\$429,671	\$4,296,710
			Minimum HSIF	PRegional Target	\$4,296,710
		Tot	al Regional Target	Programming	\$55,045,114
		*Boston Region MPO	Regional Target with	th State Match	\$55,044,658
*Boston Region MPO Target minus	C projects and ongoing programs is then actualized by		0 0		
		state target	\$55,388,323 less	AC/programs	\$8,591,613
		less AC/programs multiplied by 1.04 for 2012	\$8,935,278 diffe	erence	\$343,665
		state target less difference (new target)	\$55,044,658		

Disscussions regarding the distribution of the additional \$31M obligation authority (OA) provided to the Commonwealth are ongoing. The Massachusetts Association of Regional Planning Agencies (MARPA) and MassDOT will provide information regarding the additional OA prior to the final publication of the Boston Region MPO TIP.

FEDERAL AID NON-TARGET PROJECT	ΓS
--------------------------------	----

High-Priority Projects (TEA-21)		Federal Funds	State/Local Funds	Total Funds
Weymouth 601	630 Route 18 Construction (HPP 1236)	\$10,065,631	\$2,516,408	\$12,582,039
High-Priority Projects (SAFETEA-L	U)			
Arlington 604	687 Massachusetts Ave Construction (HPP 47)	\$1,157,597	\$289,399	\$1,446,996
Boston 605	790 East Boston Haul Road Design/Construction (HPP 2032)	\$2,499,370	\$624,843	\$3,124,213
Boston 605	791 Warren St/Blue Hill Ave Construction (HPP 2129)	\$2,153,997	\$538,499	\$2,692,496
Boston 605	789 Melnea Cass Blvd Construction (HPP 756)	\$1,938,598	\$484,650	\$2,423,248
Boston 605	789 Melnea Cass Blvd Construction (HPP 4284)	\$4,005,900	\$1,001,475	\$5,007,375
Franklin 604	988Route 140 Improvements Construction (HPP 4279)	\$4,607,375	\$1,151,844	\$5,759,219
Malden 605	173 Pleasant Ave Construction (HPP 589)	\$1,367,848	\$341,962	\$1,709,810
Section 117				
Malden 605	173 Pleasant Ave Construction	\$1,657,656	\$0	\$1,657,656

\$1,680,000 moved from 2011 moved from 2011 moved from 2011 moved from 2011

moved from 2011

To diamagnetic de la construcción d					
Indicates a change in project cost Indicates removed from TIP (cost not	reflected in to	stal)			
Indicates a project moved in from and					
Indicates a project moved out to anoth					
Indicates a new addition to the TIP (a	ction taken as	denoted)			
Indicates a new funding category					
Section 129			Federal Funds	Other Funds	Total Funds
Arlington	604687	Massachusetts Ave Construction	\$750,000		\$750,000
		High-Priority Projects Total	\$30,203,972	\$6,949,079	\$37,153,052
FEDERAL-AID BRIDGE PRO	JECTS				
Bridge			Federal Funds	State Funds	Total Funds
		Bridge Total			
Advance Construction Bridge			Federal Funds	State Funds	Total Funds
Boston	604517	Chelsea Street Bridge	\$8,800,000	\$2,200,000	\$11,000,000
Boston	603370	Route 99 (Alford Street) over Mystic River	\$12,000,000	\$3,000,000	\$15,000,000
Dedham, Needham & Westwood	603206	Route 128 Improvement Program Contract 4	\$8,000,000	\$2,000,000	\$10,000,000
Needham, Wellesley	603711	Route 128 Improvement Program	\$1,600,000	\$400,000	\$2,000,000
		Advance Construction Bridge Total	\$30,400,000	\$7,600,000	\$38,000,000
			Federal-Ai	d Bridge Total	\$38,000,000
FEDERAL AID MAJOR INFR	ASTRUCT	URE AND STATEWIDE CATEGORIES			
Interstate Maintenance			Federal Funds	State Funds	Total Funds
Foxborough/Sharon	605596	Interstate 95	\$7,554,240	\$839,360	\$8,393,600
Woburn/Wilmington	604879	Interstate 93	\$0	\$0	\$0
		Interstate Maintenance Total	\$7,554,240	\$839,360	\$8,393,600
National Highway System Pav	ement Pres	ervation	Federal Funds	State Funds	Total Funds
Acton to Littleton	604472	Route 2	\$3,269,112	\$934,032	\$4,670,160
Randolph	605607	Route 24	\$0	\$0	\$0
Weymouth/Braintree	605602	Route 3	\$0	\$0	\$0
	Nat	ional Highway System Pavement Preservation Total	\$3,736,128	\$934,032	\$4,670,160

Total Highway Program\$143,261,926

\$5,000,000

\$17,607,040 \$12,668,480

moved to 2013 moved to 2014

Indicates a change in project cost			
Indicates removed from TIP (cost not reflected in total)			
Indicates a project moved in from another TIP element			
Indicates a project moved out to another TIP element (cost not reflected in total)			
Indicates a new addition to the TIP (action taken as denoted)			
Indicates a new funding category			
CENTRAL ARTERY/TUNNEL PROJECT	Federal Funds	State Funds	Total Funds
National Highway System (NHS)	\$70,000,000		\$70,000,000
Bridge			
State Transportation Program (STP)/ Flex	\$75,960,000		\$75,960,000
State Transportation Program (STP)	\$20,000,000		\$20,000,000
Federal-Aid Subtotal	\$165,960,000		
Federal-Aid Matching Funds Subtotal			\$165,960,000
Federal-Aid Matching Funds Subtotal Total Federal Fiscal Year 2012 Central Artery/Tunnel I			\$165,960,000 \$165,960,000
Total Federal Fiscal Year 2012 Central Artery/Tunnel I		State Funds	
Total Federal Fiscal Year 2012 Central Artery/Tunnel I Commonwealth Funding Commitments	Funds	<i>State Funds</i> \$134,300,000	\$165,960,000
Total Federal Fiscal Year 2012 Central Artery/Tunnel I Commonwealth Funding Commitments STATE IMPLEMENTATION PLAN	Funds Federal Funds		\$165,960,000 <i>Total Funds</i>
Total Federal Fiscal Year 2012 Central Artery/Tunnel I Commonwealth Funding Commitments STATE IMPLEMENTATION PLAN Green Line Extension Project**	Funds Federal Funds	\$134,300,000	\$165,960,000 <i>Total Funds</i> \$234,300,000
Total Federal Fiscal Year 2012 Central Artery/Tunnel I Commonwealth Funding Commitments STATE IMPLEMENTATION PLAN Green Line Extension Project** Fairmount Improvements	Funds Federal Funds	\$134,300,000 \$18,000,000	\$165,960,000 <i>Total Funds</i> \$234,300,000 \$18,000,000
Total Federal Fiscal Year 2012 Central Artery/Tunnel I Commonwealth Funding Commitments STATE IMPLEMENTATION PLAN Green Line Extension Project** Fairmount Improvements Red Line-Blue Line Connector Design	Funds Federal Funds \$100,000,000	\$134,300,000 \$18,000,000 \$5,000,000	\$165,960,000 <i>Total Funds</i> \$234,300,000 \$18,000,000 \$5,000,000

Indicates a change in project cost
Indicates removed from TIP (cost not reflected in total)
Indicates a project moved in from another TIP element
Indicates a project moved out to another TIP element (cost not reflected in total)
Indicates a new addition to the TIP (action taken as denoted)
Indicates a new funding category

Regional Transit Program

Section 5307			Federal Funds	MBTA Funds	Total Funds
Systemwide	Locomotive and Coach Procurement		\$47,000,000	\$11,750,000	\$58,750,000
Systemwide	ITS Initiatives		\$3,000,000	\$750,000	\$3,750,000
Systemwide	Power Improvements		\$23,000,000	\$5,750,000	\$28,750,000
Systemwide	Station Rehab		\$8,000,000	\$2,000,000	\$10,000,000
Green Line	MBTA Accessibility Program (LRAP)	\$7,000,000	\$1,750,000	\$8,750,000
Systemwide	Station Management Program		\$0	\$0	\$0
Bus	CNG Bus Overhaul Program		\$0	\$0	\$0
Bus	Everett Maintenance Facility		\$2,000,000	\$500,000	\$2,500,000
Systemwide	Elevator Replacement /Rehabilitation		\$4,000,000	\$1,000,000	\$5,000,000
Systemwide	Preventive Maintenance		\$12,000,000	\$3,000,000	\$15,000,000
Systemwide	Maintenance Facilities - Equipment		\$2,000,000	\$500,000	\$2,500,000
Commuter Rail	Commuter Rail Systems Upgrades		\$3,000,000	\$750,000	\$3,750,000
Systemwide	Specialized Non-Revenue Vehicles		\$0	\$0	\$0
Systemwide	Parking Program		\$4,000,000	\$1,000,000	\$5,000,000
Systemwide	Station Accessibility Program		\$14,000,000	\$3,500,000	\$17,500,000
Commuter Rail	Commuter Rail Accessibility		\$3,000,000	\$750,000	\$3,750,000
Systemwide	Environmental Program		\$2,000,000	\$500,000	\$2,500,000
		Section 5307 MBTA Match Total	\$134,000,000	\$33,500,000	\$167,500,000
			Federal Funds	State Funds	Total Funds
Cape Ann	Cape Ann Transportation Authority		\$501,362	\$125,341	\$626,703
MetroWest	MetroWest Transportation Authority		\$1,446,082	\$361,521	\$1,807,603
		Section 5307 State Match Total	\$1,947,444	\$486,862	\$2,434,306

\$58,750,000 \$3,750,000 \$28,750,000 \$8,750,000 \$18,750,000 \$15,000,000 \$5,000,000 \$12,500,000

\$3,750,000 \$5,000,000 \$17,500,000 \$10,000,000 \$2,500,000

Indicates a change in project cost
Indicates removed from TIP (cost not reflected in total)
Indicates a project moved in from another TIP element
Indicates a project moved out to another TIP element (cost not reflected in total)
Indicates a new addition to the TIP (action taken as denoted)
Indicates a new funding category

Regional Transit Program cont.

Section 5309 Infrastructure	Program	Federal Funds	MBTA Funds	Total Funds
Systemwide	Kawasaki Coaches	\$6,000,000	\$1,500,000	\$7,500,000
Systemwide	Locomotive and Coach Procurement	\$5,000,000	\$1,250,000	\$6,250,000
Subway	Station Platform Program	\$4,000,000	\$1,000,000	\$5,000,000
Commuter Rail	Coach Rehabilitation and Safety Program (CRASP)	\$8,000,000	\$2,000,000	\$10,000,000
Subway	Vehicle Programs	\$22,000,000	\$5,500,000	\$27,500,000
Red Line	Columbia Junction	\$2,000,000	\$500,000	\$2,500,000
Systemwide	Bridge and Tunnel Program	\$9,000,000	\$2,250,000	\$11,250,000
Systemwide	Track Upgrades	\$33,000,000	\$8,250,000	\$41,250,000
Systemwide	Signal System Upgrades	\$5,000,000	\$1,250,000	\$6,250,000
	Section 5309 MBTA Match Total	\$94,000,000	\$23,500,000	\$117,500,000
Federal-Aid Subtotal		\$228,000,000		
Federal-Aid State Matchin	g Funds Subtotal		\$486,862	
Federal-Aid MBTA Match	ing Funds Subtotal			\$57,000,000

Total FFY 2012 Regional Transit Funds\$287,434,306Total FFY 2012 TIP Total\$884,456,232

\$10,000,000 \$3,750,000 \$6,250,000 \$13,750,000 \$5,000,000 \$10,000,000 \$3,000,000


Indicates a change in project cost
Indicates removed from TIP (cost not reflected in total)
Indicates a project moved in from another TIP element
Indicates a project moved out to another TIP element (cost not reflected in total)
Indicates a new addition to the TIP (action taken as denoted)
Indicates a new funding category

Regional Highway Program

FEDERAL-AID TARGET PROJECTS

Congestion Mitigation and Air Quality Improvement Program

Boston Region	Clean Air and Mobility Program Congestion Mitigation and Air Quality Improvement Program Te		State/Local Funds \$400,000 \$400,000 /AQ Regional Target	Total Funds \$2,000,000 \$2,000,000 \$8,593,420
National Highway System		Federal Funds	State Funds	Total Funds
Dedham, Needham & Westwood	603206 Route 128 Improvement Program Contract 4, Year Five of Six	\$9,600,000	\$2,400,000	\$12,000,000
Needham & Wellesley	603711 Route 128 Improvement Program Contract 5, Year Two of Six National Highway System Te	\$12,000,000 \$21,600,000	\$3,000,000 \$5,400,000	\$15,000,000 \$27,000,000
Surface Transportation Program	a	Federal Funds	State Funds	Total Funds
Somerville	601820 Beacon Street	\$1,055,752	\$263,938	\$1,319,690
Concord & Lincoln	602984 Route 2 (Crosby's Corner)	\$11,200,000	\$2,800,000	\$14,000,000
Weymouth	601630 Route 18	\$7,056,000	\$1,764,000	\$8,820,000 \$ (
	Surface Transportation Program To	otal \$12,255,752	\$3,063,938	\$24,139,690
Highway Safety Improvement P	rogram (HSIP) Project	Federal Funds	State Funds	Total Funds
Concord & Lincoln	602984 Route 2 (Crosby's Corner)	\$3,867,039	\$429,671	\$4,296,710
	Highway Safety Improvement Program To	stal \$3,867,039	\$429,671	\$4,296,710
		Minimum I	ISIP Regional Target	\$4,296,710



ds

00

ds

00

00

)()

ls


90

00 \$15,300,000 overall project cost is down \$900,000 00 \$6,000,000 -- project cost increase from \$23.3M to \$26.1M 90

ds 10 10

Indicates a change in project cost					
Indicates removed from TIP (cost n					
Indicates a project moved in from a					
	other TIP element (cost not reflected in total)				
Indicates a new addition to the TIP Indicates a new funding category	(action taken as denoted)				
indicates a new juntaing category					
Surface Transportation Prog	ram/Enhancement	Federal Funds	State Funds	Total Funds	
Cambridge	605188 Cambridge Common (Construction)	\$0	\$0	\$0	\$1,000,000 moved to 2014
	Surface Transportation Program/Enhancement Total	\$0	\$0	\$0	
	Т	otal Regional Tar	get Programming	\$57,436,400	
		PO Regional Target		\$57,303,412	
Boston Region MPO Target minus AC pr	ojects and ongoing programs is then actualized by 4% for 2012, and 2013	0 0			
	state target	\$57,408,851	less AC/programs	\$1,292,141	
	less AC/programs multiplied by 1.04 for 2012 and 2013	\$1,397,580	difference	\$105,439	
	state target less difference (new target)	\$57,303,412			
0 0	ion of the additional \$31M obligation authority (OA) provided to the Commonwealth are ongoing. publication of the Boston Region MPO TIP.	The Massachusetts As	sociation of Regional Pla	anning Agencies (MARP	A) and MassDOT will provide information
-					
FEDERAL AID NON-TARG					
High-Priority Projects (TEA		Federal Funds	State/Local Funds	Total Funds	
Somerville	601820 Beacon Street Construction (HPP 248)	\$2,064,248	\$516,062	\$2,580,310	
High-Priority Projects (SAF	·				
Boston	East Boston Haul Road Design (HPP 2032)	\$0	\$0	\$0	\$1,680,000
Cambridge	605188 Cambridge Common (Construction HPP 3536)	\$0	\$0	\$0	moved to 2014
	High-Priority Projects Total	\$2,064,248	\$516,062	\$2,580,310	
FEDERAL-AID BRIDGE	PROJECTS				

		Bridge Total	\$2,952,584	\$738,146	\$3,690,730
Chelsea	604428 Washington Ave over the MBTA		\$2,952,584	\$738,146	\$3,690,730
Bridge			Federal Funds	State Funds	Total Funds



egarding


ıds 30 30

In diamond and have a firm and have				
Indicates a change in project cost				
Indicates removed from TIP (cost not)				
Indicates a project moved in from ano				
	ner TIP element (cost not reflected in total)			
Indicates a new addition to the TIP (ad	ction taken as denoted)			
Indicates a new funding category				
Advance Construction Bridge		Federal Funds	State Funds	Total Funds
Boston	604517 Chelsea Street Bridge	\$11,200,000	\$2,800,000	\$14,000,000
Boston	603370 Route 99 (Alford Street) over Mystic River	\$8,000,000	\$2,000,000	\$10,000,000
Dedham, Needham & Westwood	603206 Route 128 Improvement Program Contract 4	\$12,000,000	\$3,000,000	\$15,000,000
Needham, Wellesley	603711 Route 128 Improvement Program	\$10,400,000	\$2,600,000	\$13,000,000
	Advance Construction Bridge Total	\$41,600,000	\$10,400,000	\$52,000,000
		Federal-A	id Bridge Total	\$52,000,000
Accelerated Bridge Program -	Federal Aid GANs Projects**	Federal Funds	State Funds	Total Funds
6 6		1 euerui 1 unus	State 1 unas	
Peabody	603531 Howley Street over the North River			\$1,153,260
	Accelerated Bridge Program Total			\$1,153,260
**GANs conversion to federal aid to begin in	2015			
0				

FEDERAL AID MAJOR INFRASTRUCTURE AND STATEWIDE CATEGORIES

Interstate Maintenance				Federal Funds	State Funds	Total Funds
Franklin to Milford 6	506169 In	erstate 495		\$14,394,240	\$1,599,360	\$15,993,600
Foxborough 6	506171 In	erstate 95		\$8,276,688	\$919,632	\$9,196,320
Lexington/Burlington 6	506170 In	erstate 95		\$9,328,410	\$1,036,490	\$10,364,900
Wakefield to Lynnfield 6	505597 In	erstate 95		\$8,059,275	\$895,475	\$8,954,750
Wilmington to Woburn 6	504879 In	erstate 93		\$11,121,264	\$1,235,696	\$12,356,960
			Interstate Maintenance Total	\$8,059,275	\$895,475	\$8,954,750
National Highway System Pavemen	nt Preserv	ration		Federal Funds	State Funds	Total Funds
Northborough/Marlborough 6	505610 Ro	ute 20		\$0	\$0	\$0
Weymouth 6	505602 Ro	ute 3		\$2,342,400	\$585,600	\$2,928,000
		National Highway System	Pavement Preservation Total	\$0	\$0	\$0

Total Highway Program



1ds

000

000

000

00

00

ıds

260

60


50

project scope is now just in Northborough, in 2014
\$0
\$0

\$14,713,200 \$11,541,200

Indicates a change in project cost			
Indicates removed from TIP (cost not reflected in total)			
Indicates a project moved in from another TIP element			
Indicates a project moved out to another TIP element (cost not reflected in total)			
Indicates a new addition to the TIP (action taken as denoted)			
Indicates a new funding category			
CENTRAL ARTERY/TUNNEL PROJECT	Federal Funds	State Funds	Total Funds
National Highway System (NHS)	\$70,000,000		\$70,000,000
Bridge			
State Transportation Program (STP)/ Flex	\$86,555,000		\$86,555,000
State Transportation Program (STP)	\$20,000,000		\$20,000,000
Federal-Aid Subtotal	\$176,555,000		
Federal-Aid Matching Funds Subtotal			\$176,555,000
Total Federal Fiscal Year 2013 Central Art	ery/Tunnel Funds		\$176,555,000
Commonwealth Funding Commitments			
0			
STATE IMPLEMENTATION PLAN	Federal Funds	State Funds	Total Funds
Green Line Extension Project***	\$100,000,000	\$150,000,000	\$250,000,000
1,000 Parking Spaces			\$1,100,000
	ntation Plan Total		\$251,100,000
***Green Line cash flows assume FTA New Starts funding. Should New Starts funding not be awarded, the Co		t Green Line Extensi	

***Green Line cash flows assume FTA New Starts funding. Should New Starts funding not be awarded, the Commonwealth will assume financing of the project. Green Line Extension Project is defined as extension to College Avenue with the Union Square Spur.



Indicates a change in project cost
Indicates removed from TIP (cost not reflected in total)
Indicates a project moved in from another TIP element
Indicates a project moved out to another TIP element (cost not reflected in total)
Indicates a new addition to the TIP (action taken as denoted)
Indicates a new funding category

Regional Transit Program

Section 5307		Federal Funds	MBTA Funds	Total Funds
ystemwide Locomotiv	e and Coach Procurement	\$37,000,000	\$9,250,000	\$46,250,000
ystemwide ITS Initiat	ives	\$2,000,000	\$500,000	\$2,500,000
vstemwide Power Imp	provements	\$24,000,000	\$6,000,000	\$30,000,000
stemwide Station Re	hab	\$6,000,000	\$1,500,000	\$7,500,000
meen Line MBTA Ac	cessibility Program	\$7,000,000	\$1,750,000	\$8,750,000
stemwide Station Ma	nagement Program	\$13,000,000	\$3,250,000	\$16,250,000
us Everett Ma	aintenance Facility	\$4,000,000	\$1,000,000	\$5,000,000
zstemwide Elevator R	eplacement /Rehabilitation	\$4,000,000	\$1,000,000	\$5,000,000
stemwide Preventive	Maintenance	\$12,000,000	\$3,000,000	\$15,000,000
stemwide Specialize	d Non-Revenue Vehicles	\$2,000,000	\$500,000	\$2,500,000
stemwide Parking Pr	ogram	\$4,000,000	\$1,000,000	\$5,000,000
stemwide Station Ac	cessibility Program	\$14,000,000	\$3,500,000	\$17,500,000
nmuter Rail Commuter	Rail Accessibility	\$3,000,000	\$750,000	\$3,750,000
stemwide Environme	ental Program	\$2,000,000	\$500,000	\$2,500,000
	Section 5307 MBTA Mate	h Total \$134,000,000	\$33,500,000	\$167,500,000
		Federal Funds	State Funds	Total Funds
pe Ann Cape Ann	Transportation Authority	\$501,362	\$125,341	\$626,703
troWest MetroWes	t Transportation Authority	\$1,446,082	\$361,521	\$1,807,603
	Section 5307 State Mate	h Total \$1,947,444	\$486,862	\$2,434,306



I	ndicates a change in project cost
I	ndicates removed from TIP (cost not reflected in total)
I	ndicates a project moved in from another TIP element
I	ndicates a project moved out to another TIP element (cost not reflected in total)
I	ndicates a new addition to the TIP (action taken as denoted)
I	ndicates a new funding category


Regional Transit Program cont.

Section 5309 Infrastructure Pro	ogram	Federal Funds	MBTA Funds	Total Funds	
Systemwide	Kawasaki Coaches	\$20,000,000	\$5,000,000	\$25,000,000	\$13,750
Systemwide	Locomotive and Coach Procurement	\$5,000,000	\$1,250,000	\$6,250,000	\$37,500,
Subway	Station Platform Program	\$0	\$0	\$0	\$8,750,0
Commuter Rail	CRASP	\$8,000,000	\$2,000,000	\$10,000,000	\$1,250,0
Subway	Vehicle Programs	\$22,000,000	\$5,500,000	\$27,500,000	
Red Line	Columbia Junction	\$7,000,000	\$1,750,000	\$8,750,000	\$8,750,0
Systemwide	Bridge and Tunnel Program	\$12,000,000	\$3,000,000	\$15,000,000	\$7,500,0
Systemwide	Track Upgrades	\$15,000,000	\$3,750,000	\$18,750,000	\$6,250,0
Systemwide	Signal Systems Upgrades	\$5,000,000	\$1,250,000	\$6,250,000	\$6,250,0
	Section 5309 MBTA Match Total	\$94,000,000	\$23,500,000	\$117,500,000	
Federal-Aid Subtotal		\$228,000,000			
Federal-Aid State Matching Fu	unds Subtotal		\$486,862		

Federal-Aid State Matching Funds Subtotal Federal-Aid MBTA Matching Funds Subtotal

> **Total FFY 2013 Regional Transit Funds** \$287,434,306 **Total FFY 2013 TIP Total**

\$785,214,026



\$57,000,000

Indicates a change in project cost	
Indicates removed from TIP (cost not reflected in total)	
Indicates a project moved in from another TIP element	
Indicates a project moved out to another TIP element (cost not reflected in total)	
Indicates a new addition to the TIP (action taken as denoted)	
Indicates a new funding category	

Regional Highway Program

FEDERAL-AID TARGET PROJECTS

Congestion Mitigation and Air (Quality Improvement Program	Federal Funds	State Funds	Total Funds
Boston	604761 South Bay Harbor Trail (construction)	\$3,080,000	\$770,000	\$3,850,000
		Federal Funds	State/Local Funds	Total Funds
Boston Region	Clean Air and Mobility Program	\$1,600,000	\$400,000	\$2,000,000
	Congestion Mitigation and Air Quality Improvement Program Total	\$1,600,000	\$400,000	\$5,850,000
		Minimum CM	AQ Regional Target	\$8,593,420
National Highway System		Federal Funds	State Funds	Total Funds
Dedham, Needham & Westwood	603206 Route 128 Improvement Program Contract 4, Year Six of Six	\$9,200,000	\$2,300,000	\$11,500,000
Needham & Wellesley	603711 Route 128 Improvement Program Contract 5, Year Three of Six	\$11,920,000	\$2,980,000	\$14,900,000
	National Highway System Total	\$21,120,000	\$5,280,000	\$26,400,000
Surface Transportation Program	1	Federal Funds	State Funds	Total Funds
Concord & Lincoln	602984 Route 2 (Crosby's Corner)	\$15,374,126	\$3,843,532	\$19,217,658
	Surface Transportation Program Total	\$15,374,126	\$3,843,532	\$19,217,658
Highway Safety Improvement P	rogram (HSIP) Project	Federal Funds	State Funds	Total Funds
Concord & Lincoln	602984 Route 2 (Crosby's Corner)	\$3,867,039	\$429,671	\$4,296,710
	Highway Safety Improvement Program Total	\$3,867,039	\$429,671	\$4,296,710
		Minimum H	SIP Regional Target	\$4,296,710

moved from 2010

\$2,000,000

\$17,100,000

Indicates a change in project cost
Indicates removed from TIP (cost not reflected in total)
Indicates a project moved in from another TIP element
Indicates a project moved out to another TIP element (cost not reflected in total)
Indicates a new addition to the TIP (action taken as denoted)
Indicates a new funding category

Surface Transportation Program/Enhancement		Federal Funds	State Funds	Total Funds
Cambridge	605188 Cambridge Common (Construction)	\$800,000	\$200,000	\$1,000,000
	Surface Transportation Program/Enhancement Total	\$800,000	\$200,000	\$1,000,000
Total Regional Target Programming *Boston Region MPO Target minus AC projects and ongoing programs is then actualized by 4% for 2011, 2012, and 2013			\$56,764,368 \$56,722,788	
	state target less AC/programs multiplied by 1.04 for 2012, 2013 and 2014 state target less difference (new target)	\$57,408,851 less \$6,180,546 diffe \$56,722,788		\$5,494,483 \$686,063

Disscussions regarding the distribution of the additional \$31M obligation authority (OA) provided to the Commonwealth are ongoing. The Massachusetts Association of Regional Planning Agencies (MARPA) and MassDOT will provide information regarding the additional OA prior to the final publication of the Boston Region MPO TIP.

FEDERAL AID NON-TARGET PROJECTS

High-Priority Projects (TEA-2	21)	Federal Funds	State/Local Funds	Total Funds
Somerville	601820 Beacon Street Construction (HPP 248)	\$2,064,248	\$516,062	\$2,580,310
High-Priority Projects (SAFE)	ΓΕΑ-LU)			
Boston	East Boston Haul Road Design (HPP 2032)	\$1,344,000	\$336,000	\$1,680,000
Cambridge	605188 Cambridge Common (Construction HPP 3536)	\$899,899	\$224,975	\$1,124,874
		High-Priority Projects Total		\$5,385,184

FEDERAL-AID BRIDGE PROJECTS

Bridge

Federal Funds State Funds

Total Funds

Bridge Total

moved from 2013

In diantan n al muna in municat cost				
Indicates a change in project cost Indicates removed from TIP (cost r	pot reflected in total)			
Indicates a project moved in from a				
1 0 0	nother TIP element (cost not reflected in total)			
Indicates a new addition to the TIP				
Indicates a new funding category	(action taken as actioned)			
Advance Construction Bridg	ge	Federal Funds	State Funds	Total Funds
	Advance Construction Bridge Total	\$0	\$0	\$(
		Federal-Ai	d Bridge Total	\$0
Accelerated Bridge Program	n - Federal Aid GANs Projects**	Federal Funds	State Funds	Total Funds
Peabody	603531 Howley Street over the North River			\$1,153,26
reasony	Accelerated Bridge Program Total			\$1,153,260
**GANs conversion to federal aid to begin	n in 2015			
FEDERAL AID MAJOR IN	FRASTRUCTURE AND STATEWIDE CATEGORIES			
Interstate Maintenance		Federal Funds	State Funds	Total Funds
Foxborought to Franklin	606176 Interstate 195	\$13,854,456	\$1,539,384	\$15,393,840
	Interstate Maintenance Total	\$13,854,456	\$1,539,384	\$15,393,840
National Highway System P	avement Preservation	Federal Funds	State Funds	Total Funds
Randolph to Canton	605607 Route 24	\$1,249,280	\$312,320	\$1,561,600
·····	National Highway System Pavement Preservation Total	\$1,249,280	\$312,320	\$1,561,600
		Total Hig	hway Program	\$80,258,252

Indicates a project moved in from another TIP element Indicates a project moved out to another TIP element (cost not reflected in total) Indicates a new addition to the TIP (action taken as denoted)			
Indicates a new funding category			
CENTRAL ARTERY/TUNNEL PROJECT	Federal Funds	State Funds	Total Funds
National Highway System (NHS)	\$70,000,000		\$70,000,000
Bridge			
State Transportation Program (STP)/ Flex	\$86,555,000		\$86,555,000
State Transportation Program (STP)	\$20,000,000		\$20,000,000
Federal-Aid Subtotal	\$176,555,000		
Federal-Aid Matching Funds Subtotal			\$176,555,000
Total Federal Fiscal Year 2013	Central Artery/Tunnel Funds		\$176,555,000
Commonwealth Funding Commitments			
STATE IMPLEMENTATION PLAN	Federal Funds	State Funds	Total Funds
Green Line Extension Project***	\$100,000,000	\$150,000,000	\$250,000,000
			\$1,100,000

***Green Line cash flows assume FTA New Starts funding. Should New Starts funding not be awarded, the Commonwealth will assume financing of the project. Green Line Extension Project is defined as extension to College Avenue with the Union Square Spur.

Indicates a change in project cost
Indicates removed from TIP (cost not reflected in total)
Indicates a project moved in from another TIP element
Indicates a project moved out to another TIP element (cost not reflected in total)
Indicates a new addition to the TIP (action taken as denoted)
Indicates a new funding category

Regional Transit Program

Section 5307		Federal Funds	MBTA Funds	Total Funds
Systemwide	Locomotive and Coach Procurement	\$39,000,000	\$9,750,000	\$48,750,000
Systemwide	ITS Initiatives	\$2,000,000	\$500,000	\$2,500,000
Systemwide	Power Improvements	\$24,000,000	\$6,000,000	\$30,000,000
Systemwide	Station Rehab	\$6,000,000	\$1,500,000	\$7,500,000
Green Line	MBTA Accessibility Program (LRAP)	\$7,000,000	\$1,750,000	\$8,750,000
Systemwide	Station Management Program	\$13,000,000	\$3,250,000	\$16,250,000
Bus	Everett Maintenance Facility	\$2,000,000	\$500,000	\$2,500,000
Systemwide	Elevator Replacement /Rehabilitation	\$4,000,000	\$1,000,000	\$5,000,000
Systemwide	Preventive Maintenance	\$12,000,000	\$3,000,000	\$15,000,000
Systemwide	Maintenance Facilities - Equipment	\$2,000,000	\$500,000	\$2,500,000
Systemwide	Parking Program	\$4,000,000	\$1,000,000	\$5,000,000
Systemwide	Station Accessibility Program	\$14,000,000	\$3,500,000	\$17,500,000
Commuter Rail	Commuter Rail Accessibility	\$3,000,000	\$750,000	\$3,750,000
Systemwide	Environmental Program	\$2,000,000	\$500,000	\$2,500,000
	Section 5307 MBTA Match Total	\$134,000,000	\$33,500,000	\$167,500,000
Section 5307 cont.				
		Federal Funds	State Funds	Total Funds
Cape Ann	Cape Ann Transportation Authority	\$501,362	\$125,341	\$626,703
MetroWest	MetroWest Transportation Authority	\$1,446,082	\$361,521	\$1,807,603
	Section 5307 State Match Total	\$1,947,444	\$486,862	\$2,434,306

Indicates a change in project cost
Indicates removed from TIP (cost not reflected in total)
Indicates a project moved in from another TIP element
Indicates a project moved out to another TIP element (cost not reflected in total)
Indicates a new addition to the TIP (action taken as denoted)
Indicates a new funding category

Regional Transit Program cont.

Section 5309 Infrastructure Pr	ogram		Federal Funds	MBTA Funds	Total Funds	
Systemwide	Kawasaki Coaches		\$20,000,000	\$5,000,000	\$25,000,000	
Systemwide	Locomotive and Coach Procurement		\$19,000,000	\$4,750,000	\$23,750,000	
Subway	Vehicle Programs		\$22,000,000	\$5,500,000	\$27,500,000	
Red Line	Columbia Junction		\$7,000,000	\$1,750,000	\$8,750,000	
Systemwide	Bridge and Tunnel Program		\$6,000,000	\$1,500,000	\$7,500,000	
Systemwide	Track Upgrades		\$15,000,000	\$3,750,000	\$18,750,000	
Systemwide	Signal Systems Upgrades		\$5,000,000	\$1,250,000	\$6,250,000	
	Se	ection 5309 MBTA Match Total	\$94,000,000	\$23,500,000	\$117,500,000	
Federal-Aid Subtotal			\$228,000,000	¢ 40 < 0 < 0		
Federal-Aid State Matching F Federal-Aid MBTA Matching				\$486,862	\$57,000,000	
		Total F	FFY 2014 Regional	Transit Funds	\$287,434,306	

Total FFY 2014 TIP Total

\$795,347,558